

DS 9 PRICE & SPECIFICATION GUIDE











- Basalt Black Leather Interior Basalt Black grained leather seats with Basalt Black Diamond-shaped Nappa leather décor
 19 inch 'VERSAILLES' alloy wheels
- 3. DS DRIVE ASSIST Semi-autonomous driving, Adaptive Cruise Control with Stop & Go, Lane Positioning Assist

 4. Ventilated Front Seats

- 5. Massaging Front Seats6. Polyambient Interior Lighting7. Air Quality System





















OPERA

Available with:

E-TENSE 250 E-TENSE 4x4 360

Vehicle shown is an Opera E-TENSE 4x4 360 with 20 inch 'Munich' alloy wheels



In addition to RIVOLI +

- 1. OPERA Interior Basalt Black Basalt Black nappa watchstrap leather seats, Basalt Black nappa leather décor and pearl stitch detail
- 2. 19 inch 'VERSAILLES' alloy wheels (20 inch 'MUNICH' alloy wheels on

- E-TENSE 4x4 360 version)

 3. DS NIGHT VISION (includes 360° vision)

 4. Motorised tailgate with hands-free access

 5. FOCAL Electra® HiFi system


- 6. Extended dual zone climate control
- 7. Sunroof
- 8. Lounge Pack

Includes Rear Lounge armrest, heated rear seats, ventilated rear seats, massaging rear seats

























ESPRIT DE VOYAGE

Available with:

E-TENSE 4x4 360



In addition to OPERA

- 1. OPERA Interior Pearl Grey Pearl Grey Nappa watchstrap leather seats, Pearl Grey Nappa leather décor and pearl
- stitch detail 2. 20 inch 'MUNICH' alloy wheels
- Backlit 'Esprit De Voyage' front door sill
 'Esprit De Voyage' inscription on front console
 Rear armrest in Pearl Grey Nappa Leather























PRICES

Engine	LCDV Code	CO ₂ g/km	First Year	Basic M.R.R.P.	V.A.T.		'On The Road' M.R.R.P.*	P11D	INS	B.I.K. Tax Rate	B.I.K. per month	
Liigiiio	2001 0000	WLTP	VED*			M.R.R.P.		Value	Group		20%	40%
RIVOLI +												
E-TENSE 250	1SXCA4SR4AT0A0C0	22	£0	£46,037.50	£9,207.50	£55,245.00	£56,000.00	£55,945.00	41E	8%	£75	£149
OPERA												
E-TENSE 250	1SXCA4VR4AT0A0C0	23	£0	£53,204.17	£10,640.83	£63,845.00	£64,600.00	64,545.00	TBC	8%	£86	£172
E-TENSE 4x4360	1SXCA4VR62T09PC0	35	£0	£60,550.00	£12,110.00	£72,660.00	£73,415.00	73,360.00	TBC	12%	£147	£293
ESPRIT DE VOYAGE												
E-TENSE 4x4360	1SXCA4WR62T0U2C0	35	£0	£61,383.33	£12,276.67	£73,660.00	£74,415.00	£74,360.00	TBC	12%	£149	£297



YOUR TIME IS OUR PRIORITY

DS DELIVERY VALET allows you to benefit from the delivery of your new or used DS to the address of your choice and collection of your old vehicle. PRICE: £195 inc. VAT

From January 2019 all models are Type Approved according to Worldwide Harmonised Light-Duty Vehicles Test Procedure (WLTP). WLTP is the new official test regime and replaces the New European Driving Cycle (NEDC). The CO2 data has been converted from WLTP back to NEDC-equivalent values in accordance with current vehicle tax and Company Car Tax (CCT) legislation. Two values for CO2 are shown per version, these are the 'Vehicle High'(1) value and the 'Vehicle Low'(2) value. For transparency and clarity, the 'Vehicle High' value has been used to calculate the first year taxation in the prices shown above. The actual CO2 value of a version may vary according to optional equipment fitted but, other than in exceptional circumstances, will be between 'Vehicle High' and 'Vehicle Low'.

For full information, including WLTP fuel consumption data, please see technical specification pages, or refer to your nearest DS retailer.

- (1) Vehicle High = High specifications vehicle fitted with maximum available options.
- (2) Vehicle Low = Standard specifications vehicle fitted with minimal options.

Please note: an additional annual tax rate applies in years 2 to 6 for vehicles with a list price (which includes basic price, VAT, delivery cost and additional options) in excess of £40,000.













TECHNOLOGY

DS ACTIVE LED VISION

IN BRIEF

The headlights on DS 9 feature full LED technology. Each one comprises three rotating modules with an animated "Magic 3D" function and a main LED projector. They also include the Adaptive Front System (AFS), a function designed to adapt the lighting to the road. This modern technology contributes to both comfort and safety through its variable power, clear visibility and immediate activation with clear, automatic signals.

At night, the Adaptive Front System function manages different lighting modes for each driving situation. For each one, the angle and intensity of the main headlights and modules vary in order to increase or reduce the range of the beam. The modules swivel and dip to widen or direct the beam to light up the roadside to a greater or lesser extent. This function is active only if the lighting is in automatic mode and can be deactivated via the central touchscreen.



TOWN BEAM

The projector beams are of medium intensity with the modules turned outwards. This makes the beam wider, enabling the driver to see potential hazards (such as pedestrians, junctions, etc.) on the roadside more easily The beam range is 280m. This lighting mode is activated after three seconds at a speed below 30mph.

COUNTRY BEAM

The beam is straighter with intensity increased for the projectors and reduced for the modules. In this way, the field of vision is directed towards the front (better suited to country roads), while being sufficiently wide to see any potential sources of danger on the roadside. The beam range is 330m. This lighting mode is activated after two seconds at a vehicle speed of over 30mph.

MOTORWAY BEAM

The projectors and modules create a cone of light with a raised beam, suitable for fast roads. Although similar to Country Beam, the modules create a more intense beam. The projectors and modules are raised slightly in order to increase range. The beam range is 370m. This lighting mode is activated after five seconds at a vehicle speed of 70mph.

LIGHTING

HIGH BEAM

This lighting mode can be activated at any time by the Automatic High Beam function, independently of the Adaptive Front System functions. It adapts automatically to the vehicle speed and angle of the steering wheel.

The power and range of the beam are set to maximum in order to effectively light up the length and breadth of the road. The modules are raised and positioned centrally, in line with the vehicle. At the same time, their range is increased. The beam range is 520m.

ADVERSE WEATHER

This lighting mode is activated automatically at any time, when the wipers are activated. The beam is wider. The power of the modules is increased to enable the driver to see the white lines on the road more easily.

The intensity of the main beam is reduced in order to improve the driver's vision, taking into account possible reflections from the wet road. The beam range is 330m.

FIND A DEALER

WELCOME LIGHTING

LOCKING/UNLOCKING

When the driver unlocks the vehicle using the plip or keyless access function, the vehicle initiates a "Welcome" sequence.

The headlights and modules give off a purple light, as if the car were waking up.

FOLLOW ME HOME

The automatic 'Follow me Home' lighting function leaves the headlights illuminated for a short time after the vehicle is locked, in order to light a path for passengers at night.

LOCATION

This lighting function allows you to activate the headlights and indicators to help you find your car, for instance in a crowded car park.

MARKER LIGHTS

When stopping at the road side, this lighting function makes sure other road users can see you clearly. The LED Daytime Running Lights and 3D rear lights are activated on the road side.

SCROLLING INDICATORS

These distinctive, high-tech features underline the expressive looks of DS 9's light signature. They comprise a line of LEDs scrolling in segments towards the outside, in the direction of travel. They also include a one-touch activation function.

















- Front wheel drive
- 250 hp combined
- Front electric motor
- 200 hp petrol engine
- BIK: from 8%

E-TENSE 4x4 360





- 4 wheel drive
- 360 hp combined
- Front and rear electric motors
- 200 hp petrol engine
- BIK: from 12%

* The electric range you achieve in real life conditions will depend upon a number of factors including the starting charge of the battery, accessories fitted (post-registration), variations in weather, driving styles and vehicle load. Only compare fuel consumption and CO2 figures with other cars tested to the same technical standard.

REGENERATIVE BRAKING



For Braking Mode can be selected on the gear selector, meaning your vehicle will use a higher level of regenerative braking and slow-up faster when your foot is off the accelerator. Regenerative braking slows the vehicle while harnessing the kinetic energy back into the battery, thus helping to maximise range. Around town, the range can be increased up to 20% with regenerative braking.



WHAT AFFECTS THE RANGE?

Driving style, driving speed, use of heating & air conditioning, acceleration or load are several factors that will affect the range of your car. Limiting the impact of the above factors will maximise range.

The predicted range gauge on our vehicles utilises recent driving history, as well as remaining battery charge and current driving conditions to estimate the range available.











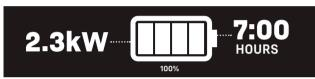


DS 9 E-TENSE comes with a domestic charging cable as standard, allowing you to charge from a standard UK 3-pin socket.

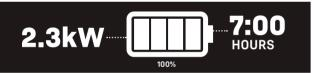
ACCELERATED CHARGING

Install a home charging unit to access Accelerated charging at home.


E-TENSE 250



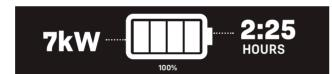
E-TENSE 4X4 360



E-TENSE 250

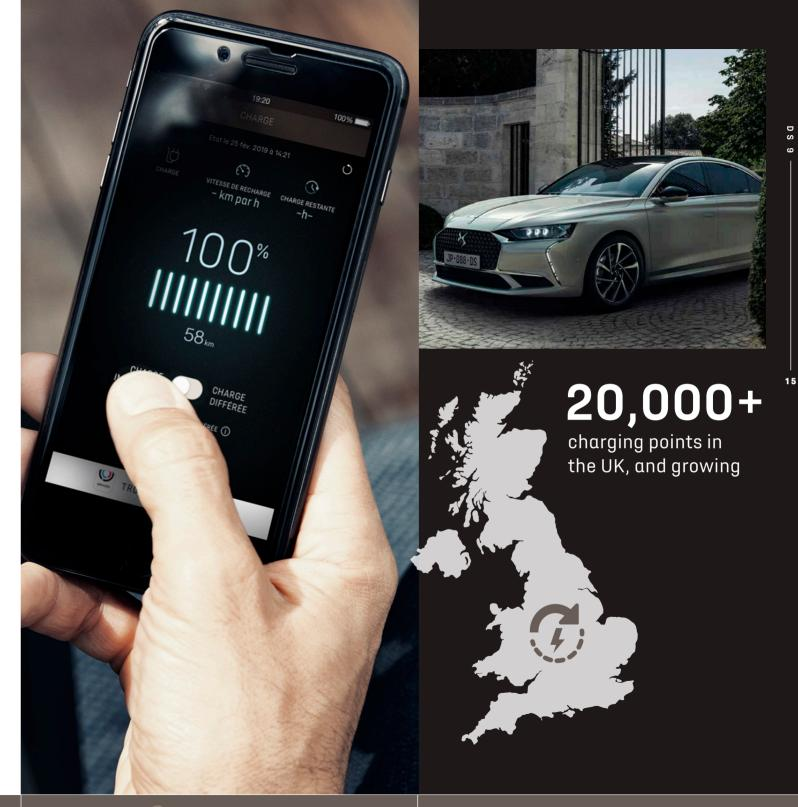


E-TENSE 4X4 360

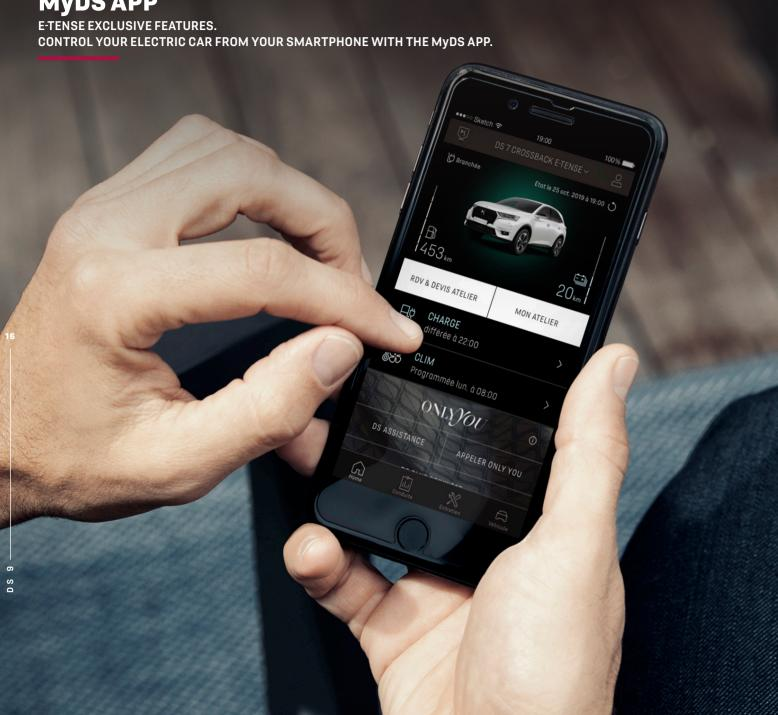


pod POINT

To take advantage of Accelerated charging, install a home charging unit at your home. Our approved charging partner Pod Point can assist with installation. Speak to your DS Retailer about installing a home charging unit.



MyDS APP



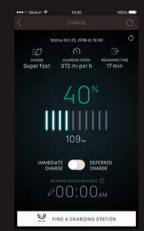
RANGE INFORMATION

With the MyDS smartphone app, you can see your car's current state of charge and approximate remaining range. When your car is plugged in, the speed and expected remaining charging time are also shown.



REMOTE CHARGING

With control of remote charging you can use the MyDS app to commence charging or initiate a programmed charge. A programmed charge enables you to use the most beneficial energy rates to replenish your battery.



REMOTE AIR CONDITIONING

This feature allows you to programme the heating or air conditioning of your car while it's still charging. Your car will be set to your preferred temperature when you get in, without diminishing the range available.











PROXIMITY KEYLESS ENTRY AND START

IN BRIEF

PROXIMITY KEYLESS ENTRY AND START accurately recognises your arrival at the car and conveniently deploys the FLUSH FITTING DOOR HANDLES to welcome you as you approach.

DETAILS

By keeping the vehicle key with you, you can enter the car and start/stop the engine with a simple push of the start/stop button on the dashboard.

When leaving the car, a simple touch on one of the front/rear door handles or on the rear tailgate's push button is enough to lock the vehicle.

Should you forget and leave the key inside, the car will prevent itself from being locked. Also, if you leave the vehicle while the engine is still running, a warning signal will ring to alert you.

The PROXIMITY KEYLESS ENTRY AND START gives you handsfree access through automated deployment of the FLUSH FITTING DOOR HANDLES and unlocking of the doors as you approach the car (in addition to the keyless entry and start function). Conversely, when you walk away from the car FLUSH FITTING DOOR HANDLES will retract and lock automatically.

HOW IT WORKS

At a distance of 3m, your DS 9 detects the key, unfolds the door mirrors and illuminates the headlights in anticipation of your arrival.

When you are within 1.5m of the car, the FLUSH FITTING DOOR HANDLES deploy to reveal themselves and unlock your DS 9 automatically.

When leaving the car the door handles will retract at a distance of 2m away from the car, accompanied by an audible and visual confirmation that your DS 9 is locked.



DS DRIVE ASSIST

IN BRIEF

Travel long distances with peace of mind thanks to DS DRIVE ASSIST, the advanced driving aid that brings you a step closer to autonomous driving. This system combines the new Active Cruise Control Stop and Go and Lane Keeping Assist to manage driving in semi-autonomous mode, in specific conditions. DS DRIVE ASSIST helps manage steering and speed and is active at speeds between 40mph and 110mph.

DETAILS

A reference speed is entered into the Active Cruise Control Stop and Go (from 20 mph). At the same time Lane Keeping Assist is activated using a button on the right of the dashboard (from 40 mph).

The system then registers your DS 9's position on the road (in the centre, on the left or on the right, in line with your driving habits). From this point on, your DS 9 will help control speed and steering.

This system is particularly well suited to major roads and motorways, provided that the white lines are clearly visible. The system will help to drive the car but does not replace the driver who must remain focused, vigilant and in control of the car at all times.



This feature does not reduce the need for absolute driver vigilance.

NOTES

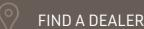
To remain active, DS DRIVE ASSIST requires you to keep your hands on the steering wheel at all times even if you are not actively steering the car.

You can take back control at any time by:

- Applying torque to the steering wheel (to cancel Lane Keeping Assist).
- Braking (to cancel Active Cruise Control Stop and Go).
- Pressing the button to deactivate the function.













EQUIPMENT SPECIFICATION

Option availability varies according to version/engine/trim level. Some options are only available as part of a pack. Please refer to the options section for further information.

• Standard equipment O Optional equipment

	RIVOLI +	OPERA	ESPRIT DE VOYAGE
DSINTERIORS			
Basalt Black Leather Interior – Basalt Black grained leather seats with Basalt Black Diamond- shaped Nappa leather décor	•		
OPERA Interior - Basalt Black – Basalt Black nappa watchstrap leather seats, Basalt Black nappa leather décor, pearl stitching and pearl stitch detail	0	•	
OPERA Interior – Rubis Red Rubis red nappa watchstrap leather seats, Rubis red nappa leather décor, pearl stitch detail	0	0	
OPERA Interior - Pearl Grey Pearl Grey nappa watchstrap leather seats, Pearl Grey nappa leather décor and pearl stitch detail			•
For more details about DS Interiors (colours, material), please refer to the 'DS Interiors' page.			
WHEELS			
19 inch 'VERSAILLES' alloy wheels	•	•	
20 inch 'MUNICH' alloy wheels - standard on E-TENSE 4x4 360 versions		•	•
For more details about alloy wheels (design, colours), please refer to the 'Wheels' page.			
EXTERIOR STYLE			
Chrome DS WINGS	•	•	•
Dark Tinted Rear Windows	•	•	•
Chrome window surrounds	•	•	•
Chrome sabre on bonnet with 'Clous de Paris' embossing	•	•	•
DS badge on bonnet	•	•	•
DS Monogram on rear tailgate	•	•	•
Flush fitting door handles	•	•	•
Gloss black exterior door mirrors	•	•	•
Perla Nera Black metallic roof	•	•	•
INTERIOR STYLE			
Aluminium sports pedals	•	•	•
B.R.M R180 timepiece	•	•	•
Backlit front door sill - 'DS' inscription	•	•	
Backlit front door sill - 'Esprit De Voyage' inscription			•
Dashboard fascia décor-quilted Mistral Nappa leather	•		
Dashboard fascia décor - Art Basalt Black Nappa leather with Pearl top stitch detail Linked to Opera interior trims	0	•	
Dashboard facia décor - Pearl Grey Nappa & Basalt Black leather with Pearl top stitch detail			•
Door panel décor - Basalt Black Nappa leather with quilted detail	•		
Door panel décor - Art Basalt Black Nappa leather with Pearl top stitch detail Linked to Opera interior trims	0	•	
Door panel décor - Pearl Grey Nappa leather with Pearl top stitch detail			•
Front centre armrest - Basalt Black leather effect trim	•	•	•
Front centre console - closed storage	•	•	
Front centre console - closed storage with 'Esprit De Voyage' inscription			•
INTERIOR STYLE			

	RIVOLI+	OPERA	ESPRIT DE VOYAGE
Interior Lighting - polyambient with 8 colour options Customisable lighting on door panels, under Central Touchscreen and passenger side dashboard.	•	•	•
Leather steering wheel - Basalt Black leather	•	•	•
Headlining - Basalt Black fabric	•		•
Headlining - Pebble Grey Alcantara® Linked to Opera interior trims	0	•	•
Parcel shelf - Basalt Black fabric	•		
Parcel shelf - Alcantara® Linked HIFI Focal Electra®	0	•	•
Rear Armrest (Standard) - Basalt Black leather	•		
Rear Armrest (Premium) - Basalt Black leather Linked to Opera interior trims	0	•	
Rear Armrest (Premium) - Pearl Grey Nappa leather			•
Sunvisor - Basalt Black fabric with LED lighting	•		
Sunvisor - Pebble Grey Alcantara® with LED lighting Linked to Opera interior trims	0	•	•
IN-CAR ENTERTAINMENT			
Bluetooth® handsfree and media streaming	•	•	•
DAB digital radio	•	•	•
DS Iris System - 3D Connected Navigation, natural voice recognition, bluetooth connectivity and over-the-air updates	•	•	•
FOCAL Electra® HiFi system (515-watt amplifier, 14 speakers, 8 inch subwoofer)	0	•	•
Mirror Screen with Apple CarPlay™ and Android Auto with wireless connection	•	•	•
USB-C x 4 (2 x front and 2 x rear)	•	•	•
USB-C x 6 (2 x front, 2 x rear and 2 x rear armrest) Part of Lounge pack	0	•	•
Wireless charging for smartphone	•	•	•
8 Speakers	•		
12.3 inch digital instrument cluster	•	•	•
12 inch HD capacitive touchscreen	•	•	•
COMFORT AND CONVENIENCE			
Air Quality System Capable of filtering out fine particles as small as 2.5 microns in diameter for cleaner air inside the cabin	•	•	•
Automatic windscreen wipers	•	•	•
Door mirrors - auto-dimming electrochrome function	•	•	•
Door mirrors - power folding, heated with LED spotlight and reverse gear tilt function	•	•	•
DS Active Scan Suspension	•	•	•
Electric parking brake	•	•	•
Dual zone climate control	•		
Extended dual zone climate control	0	•	•
Floor Mats - black, deep pile with stitch detail	•	•	
COMFORT AND CONVENIENCE			














EQUIPMENT SPECIFICATION

Option availability varies according to version/engine/trim level. Some options are only available as part of a pack. Please refer to the options section for further information.

• Standard equipment O Optional equipment

	RIVOLI+	OPERA	ESPRIT DE VOYAGE
Floor Mats - black, deep pile with Pearl Grey binding and 'Zephir' stitch detail			•
Front and rear side windows - laminated and accoustic insulation	•	•	•
Heated windscreen		•	•
Interior grab handles - Basalt Black, damped	•		
Interior grab handles - Basalt Grey, damped Linked to Opera interior trims	0	•	•
Keyless entry & start	•	•	•
Motorised tailgate with hands-free access	0	•	•
Rear view mirror - frameless, electrochrome	•	•	•
Steering wheel - reach and rake adjustment	•	•	•
Stop & Start function	•	•	•
Sunroof	0	•	•
SEATING			
Driver seat - memory function	•	•	•
Front seats - heated and ventilated	•	•	•
Front seats - massaging (5 programmes with 3 intensity settings)	•	•	•
Front seats - 8 way electric adjustment and 4 way lumbar adjustment	•	•	•
Front seats - mechanical extendable cushion nose	•	•	•
Front seats - headrests with 4 way mechanical adjustment	•	•	•
Front seats - seat back pockets	•	•	•
Rear seats - 1/3 2/3 foldable back rest, includes ski hatch	•		
Rear seats - fixed cushion and foldable back rest		•	•
Lounge Pack - rear seats heated and ventilated Part of Lounge Pack option	0	•	•
Lounge Pack - rear seats massaging (5 programmes with 3 intensity settings) Part of Lounge Pack option	0	•	•
Lounge Pack - lounge comfort rear headrests to outer rear seats Part of Lounge Pack option	0	•	•
Lounge Pack - rear armrest with closed storage , 2 x USB-C, 2 x cupholders, smartphone holder and massage control panel Part of Lounge Pack option	0	•	•
LIGHTING & VISIBILITY			
Advanced Safety Pack - high beam assist	•	•	•
Automatic headlights - includes welcome and 'follow me home' function	•	•	•
DS Active LED Vision with dynamic LED light bending function DS ACTIVE LED VISION headlights follow the direction of the steering wheel through corners	•	•	•
DS 3D LED rear lights	•	•	•
DS Night Vision (includes 360° vision)	0	•	•
DS Cornets - located next to the rear window, inspired by 1955 original DS model	•	•	•
LED daytime running lights	•	•	•
Scrolling indicators - front and rear with one touch and self cancel function	•	•	•

	RIVOLI+	OPERA	ESPRIT DE VOYAGE
SAFETY AND SECURITY			
Advanced Safety Pack - Automatic Emergency Braking System (AEBS3)	•	•	•
Advanced Safety Pack - blind spot monitoring	•	•	•
Advanced Safety Pack - cruise control with speed limiter	•	•	•
Advanced Safety Pack - Driver Attention Alert (DAA3)	•		
Advanced Safety Pack - extended traffic sign recognition	•	•	•
Advanced Safety Pack - Lane Keeping Assist (LKA)	•	•	•
Advanced Safety Pack - speed limit information display	•	•	•
Airbags - adaptive driver and front passenger airbags (includes passenger airbag deactivation function)	•	•	•
Airbags - adaptive driver and front passenger lateral, side airbags	•	•	•
Airbags - front and rear curtain airbags	•	•	•
Alarm (includes deadlocking and locking wheel nuts)	•	•	•
Automatic door locking while driving	•	•	•
Drive Assist Pack - adaptive cruise control with stop and go function	•	•	•
Drive Assist Pack Advanced Driver Attention Alert (DAA4)	0	•	•
Drive Assist Pack - Lane Positioning Assist (LPA)	•	•	•
DS Connect Box - emergency & assistance system	•	•	•
Electronic Stability Programme (ESP)	•	•	•
Front and Rear Parking Sensors	•	•	•
Hill Start Assist	•	•	•
Isofix mounting points - front x 1 (passenger seat) includes top tether	•	•	•
Isofix mounting points - rear x 2 (outer rear seats) includes top tether	•	•	•
Remote control central locking with deadlocks	•	•	•
Tyre pressure monitoring sensors (indirect)	•	•	•
Tyre repair kit	•	•	•
Visio Park 2 - HD front and rear camera 360° vision	•	•	•
CONNECTED SERVICES			
TomTom SpeedCam / Danger Zones - 3 years' subscription. Activation through the DS Connected Services. Store required. Fixed Speed Cameras, Average Speed Cameras, Traffic Light Cameras, Traffic Light Speed Cameras, Mobile Speed Cameras (requires other TomTom user interaction), Accident Blackspots, Danger Zones Visit: services-store.dsautomobiles.co.uk	•	•	•
E-TENSE			
Accelerated charging cable - Mode 3 7.4kW monophase specification Home Charging Unit not included. Speak to your DS Retailer for more information about charging solutions	•	•	•
7kW On-Board Charger	•	•	•














OPTIONS

Please note: the price of packs may vary depending on trim level, as some equipment may become standard on higher trim levels.

OPTIONS	Order Code	RIVOLI +	OPERA	ESPRIT DE VOYAGE
UPHOLSTERY				
OPERA Interior – Basalt Black nappa watchstrap leather seats, Basalt Black nappa leather décor, pearl stitching and Black Alcantara® headlining Also includes – Sunroof, Rear Lounge armrest, Heated rear seats, Ventilated rear seats, Massaging rear seats	4HF0	£3,000	•	
OPERA Interior – Rubis red nappa watchstrap leather seats, Rubis red nappa leather décor, pearl stitching and Black Alcantara* headlining Also includes – Sunroof, Rear Lounge armrest, Heated rear seats, Ventilated rear seats, Massaging rear seats	4HFJ	£3,000	£0	
SEATING				
Lounge Pack – Includes Rear Lounge armrest, Heated rear seats, Ventilated rear seats, Massaging rear seats	AL02	£2,000	•	•
IN-CAR ENTERTAINMENT				
FOCAL Electra® HiFi system – 515-watt amplifier, 14 speakers, 8 inch subwoofer	6F04	£990	•	•
SAFETY & SECURITY				
ADVANCED SAFETY PACK – Includes DS DRIVE ASSIST, semi-autonomous driving, Driver Attention Monitoring	ZVJT	£250	•	•
LIGHTING & VISIBILITY				
DS NIGHT VISION (Includes 360° vision)	N101	£1,100	•	•
COMFORT & CONVENIENCE				
Extended bi-zone automatic air-conditioning	HJ03	£250	•	•
Motorised tailgate with hands-free access	M005	£400	•	•
Sunroof Electrically opening spoiler sunroof	TC07	£1,300	•	•













MIDNIGHT BLUE (M)











































PLATINUM GREY (M)





PEARL WHITE (P)





MUNICH ALLOY WHEELS



 Standard equipment 	(M) Metallic	(P) Pearleso

BODY COLOUR	CODE	RIVOLI +	OPERA	ESPRIT DE VOYAGE
STANDARD METALLIC PAINT				
Midnight Blue (M)	MOAP	•	•	
METALLIC PAINT				
Perla Nera Black (M)	M09V	£625	£625	£0
Platinum Grey (M)	MOVL	£625	£625	£0
Pearl Crystal (M)	МОРН	£625	£625	•
PEARLESCENT PAINT				
Pearl White (P)	M6N9	£825	£825	
ROOF COLOUR	CODE	RIVOLI +	OPERA	
METALLIC PAINT				
Perla Nera Black (M)	JD04	•	•	•









OPERA INTERIOR - BASALT BLACK STANDARD ON OPERA, OPTIONAL ON RIVOLI +



OPERA INTERIOR - RUBIS RED OPTIONAL ON RIVOLI + & OPERA



OPERA INTERIOR - PEARL GREY STANDARD ON ESPRIT DE VOYAGE





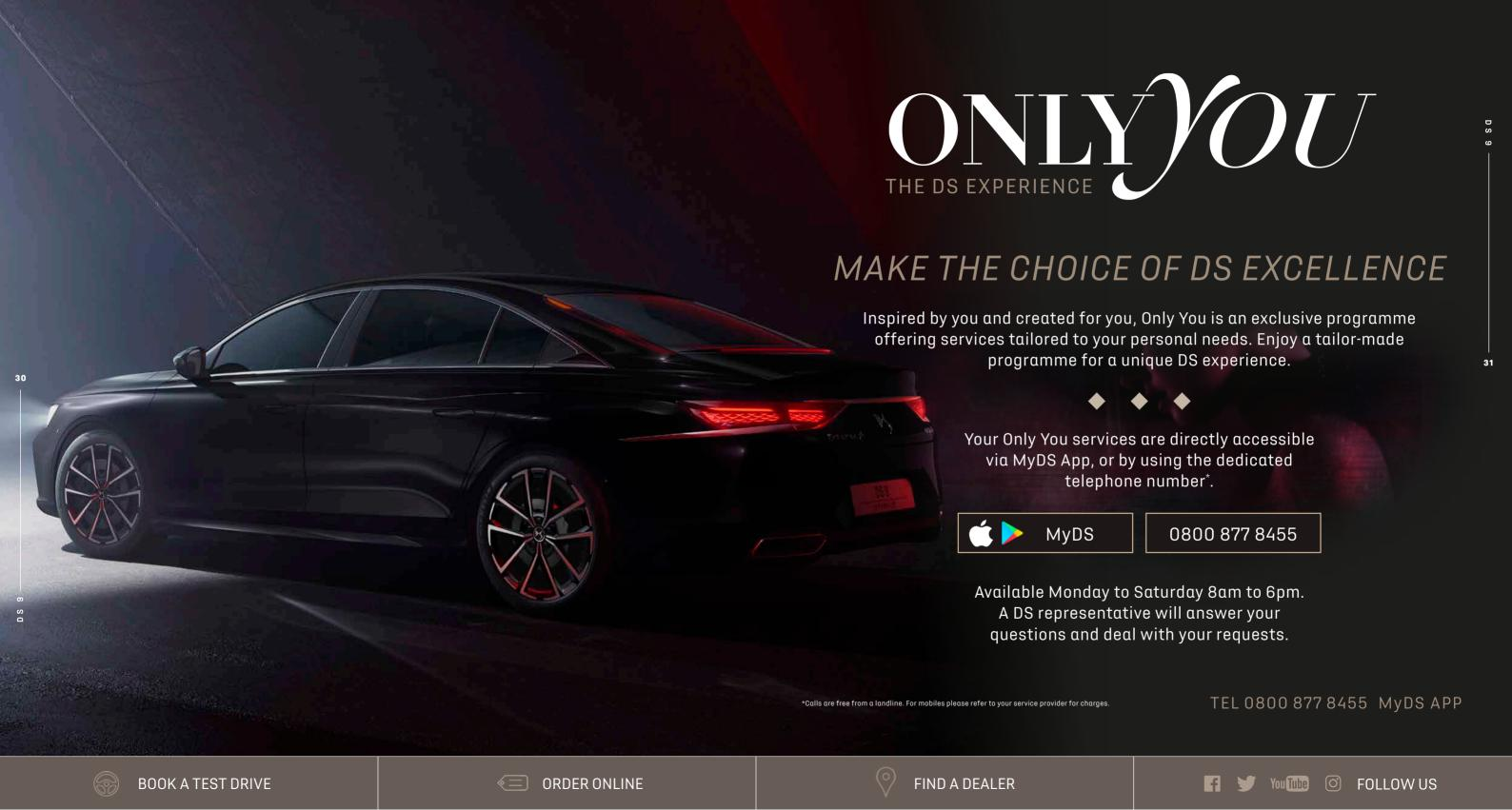












Maximum power CEE (hp/kW/rpm)

Maximum torque CEE (Nm/rpm)

ELECTRIC MOTOR AND BATTERY Maximum power ECE (hp/kW)

(7kW Accelerated charging via Wallbox)

HYBRID POWERTRAIN PERFORMANCE Combined maximum power CEE (hp/kW/rpm)

Electric Energy Consumption Weighted Combined (Wh/km)

EAT8 (Efficient Automatic Transmission 8 speed)

Maximum torque ECE (Nm) Charging Time 0 to 100%

Battery - number of cells

Maximum torque CEE (Nm)

FUEL CONSUMPTION (WLTP)** Combined (L/100km) Combined (mpg)

> CO₂ EMISSIONS (g/km) WEIGHTS (kg)*** Kerb Weight (exc. Driver)

Max towing weight braked

Turning circle between kerbs (m)

UEL TANK CAPACITY LITRES (gallons)

Number of turns lock to lock

BATTERY WARRANTY

Gross train weight

SUSPENSION

Payload

Electric mode range combined (miles)

Maximum laden weight (Gross vehicle weight)

0-62 mph* (seconds)

0-1000m* (seconds) Maximum speed* (mph) TRANSMISSION

Capacity (cc) Cylinders

Fuel system

Euro status

Battery

E-TENSE 4x4 360 1598

200/147/6000

300/3000

Direct injection turbocharged

110/81 + 113/83

320/166

2 hours 25 mins

15.6 kWh Lithium-Ion

88

175

360/265/6000

520

5.6 25.4

489

2420

1205

3625

PLUG-IN HYBRID VERSION

E-TENSE 250

200/147/6000

300/3000

Direct injection turbocharged

110/81

320

2 hours 25 mins

15.6 kWh Lithium-Ion

486

2350

1275

3625

510 * (Rivoli+) / 473 (Opera)

4,934

1855

1932 (2079)

1,460





Front: MacPherson axle with wishbone lower arms, coil springs, piloted telescopic hydraulic shock absorbers

and anti-roll bar Rear: Multi-link rear axle, coil springs, telescopic piloted hydraulic shock absorbers and anti-roll ba

42 (9.2)

8 year 160,000km

ORDER ONLINE

*473 litres for versions with electric boot, Focal Hi-Fi or fitted with ventilated rear seats.

Width (inc. mirrors folded/unfolded)

Length

Width

Height (unladen)

BOOT VOLUMES

Capacity (L)

DIMENSIONS

DS CARE FOR CAR AND DRIVER

*The delivery charge includes all miscellaneous charges, including the supply and fitment of registration plates etc.

COMPREHENSIVE WARRANTY

DS ASSISTANCE

Every new DS car offers the benefit of a three year warranty package, plus a 12 year anti-perforation2 warranty and a three year paint warranty. The E-Tense versions come with 8 years' or 100,000 miles battery warranty, whichever comes first, if the and operates 24 hours a day in all parts of the UK and Europe. charging capacity of the batteries fall below 70%.

- 1 Two years' unlimited mileage manufacturer's warranty. No-fee customer option of one year's Retailer provided warranty, only on cars sourced from DS AUTOMOBILES. Note: Retailer provided warranty is limited to 60,000 miles for cars and 100,000 miles for light commercial vehicles (excluding motorhomes and other converted vehicles).
- ² Against all internal to external perforation to bodywork or underbody on condition the car undergoes an inspection by a DS franchised Retailer every two years from its fourth anniversary.

In response to a free telephone call in the UK, DS Assistance brings rapid expert roadside assistance to you in an emergency. It comes free of charge for three years, from date of vehicle registration, Services include nationwide recovery for both car and passengers, a home call service, replacement vehicle, hotel accommodation and vehicle storage if required. You can also purchase additional DS Assistance via your local DS dealer at any time. DS Assistance applies to incidents covered by the new vehicle warranty, and non-vehicle faults, such as running out fuel or mis-fuelling, instances where keys have been locked inside the vehicle or lost/ stolen, road traffic accidents and punctures / wheel changes.

The On the Road MRRP featured includes the following:

Tax Band	CO ₂ (g/km)	COFirst Year			Annual Tax		First Reg		VAT @ 20% on Delivery	Total OTR Costs	Total OTR Costs	Total OTR Costs
Dullu		VED - Petrol	VED - Diesel	VED - Hybrid	Petrol/ Diesel	Hybrid	ree	Fee Charge* (Petrol	Diesel	Hybrid
А	0	£0.00	£0.00	£0.00	£0.00	£0.00	£55.00	£583.33	£116.67	£755.00	£755.00	£755.00
В	1 to 50	£10.00	£0.00	£0.00	£180.00	£170.00	£55.00	£583.33	£116.67	£765.00	£765.00	£755.00
С	51 to 75	£30.00	£30.00	£20.00	£180.00	£170.00	£55.00	£583.33	£116.67	£785.00	£785.00	£775.00
D	76 to 90	£130.00	£130.00	£120.00	£180.00	£170.00	£55.00	£583.33	£116.67	£885.00	£885.00	£875.00
Е	91 to 100	£165.00	£165.00	£155.00	£180.00	£170.00	£55.00	£583.33	£116.67	£920.00	£920.00	£910.00
F	101 to 110	£185.00	£185.00	£175.00	£180.00	£170.00	£55.00	£583.33	£116.67	£940.00	£940.00	£930.00
G	111 to 130	£210.00	£210.00	£200.00	£180.00	£170.00	£55.00	£583.33	£116.67	£965.00	£965.00	£955.00
Н	131 to 150	£255.00	£255.00	£245.00	£180.00	£170.00	£55.00	£583.33	£116.67	£1,010.00	£1,010.00	£1,000.00
- 1	151 to 170	£645.00	£645.00	£635.00	£180.00	£170.00	£55.00	£583.33	£116.67	£1,400.00	£1,400.00	£1,390.00
J	171 to 190	£1,040.00	£1,040.00	£1,030.00	£180.00	£170.00	£55.00	£583.33	£116.67	£1,795.00	£1,795.00	£1,785.00
К	191 to 225	£1,565.00	£1,565.00	£1,555.00	£180.00	£170.00	£55.00	£583.33	£116.67	£2,320.00	£2,320.00	£2,310.00
L	226 to 255	£2,220.00	£2,220.00	£2,210.00	£180.00	£170.00	£55.00	£583.33	£116.67	£2,975.00	£2,975.00	£2,965.00
М	Over 255	£2,605.00	£2,605.00	£2,595.00	£180.00	£170.00	£55.00	£583.33	£116.67	£3,360.00	£3,360.00	£3,350.00

TERMS AND CONDITIONS

Every endeavour has been made to ensure that the information, details and descriptions set out in this literature are correct, at the time of going to print. We reserve the right to modify our vehicles price, specification (including colour), equipment, accessories and characteristics or to discontinue any model, without notice, at any time. To avoid any misunderstandings you are advised to check with your Dealer the specification (including colour), equipment accessories and equipment relating to any vehicle and the exact cost and availability prior to ordering.

MAY 2023 DESIGNED AND PRODUCED BY WEAREACUITY.COM











