

DS 3 PERFORMANCE LINE

- 1. Performance Line Black Alcantara® Interior
- 2. 17 inch alloy wheels
- 3. Digital Instrument Cluster
- 4. 10.3 inch Touchscreen
- 5. Keyless Start
- 6. Flush Fitting Door Handles





DS 3 PERFORMANCE LINE+



In addition to PERFORMANCE LINE

- 18 inch alloy wheels
 DS IRIS SYSTEM
- 3D Connected Navigation
- Natural Voice Recognition
- 3. DS PROXIMITY **KEYLESS ENTRY & START**
- 4. Aluminium sports pedals

















DS 3 RIVOLI

In addition to PERFORMANCE LINE+

- 1. Basalt Black Mistral Leather Interior
- 2. 18 inch 'NICE' diamond-cut alloy wheels
- 3. Chrome diamond design front grille
- 4. Chrome DS Wings & DS badges





DS 3 OPERA



In addition to RIVOLI

- 1. Basalt Black OPERA Interior
- 2. Electric, Heated and Massaging front seats
- 3. Aluminium sports pedals
- 4. Head-up Display5. Wireless charging for Smartphone
- 6. Reversing camera 180 Vision Front parking sensors

7. ADVANCED SAFETY PACK

- DS DRIVE ASSIST
- Advanced Emergency Braking System^{*}
- Extended traffic sign recognition
- Blind Spot Detection



FIND A DEALER















PRICES

Facility	100000-4-	CO2	1st Year	Basic	VAT	Total	On The Road	P11D	BIK	Insurance	BIK Per	Month
Engine	LCDV Code	g/km* WLTP	Tax	MRRP	VAT	MRRP	MRRP	Value	%	Group	20%	40%
PERFORMANCE LINE												
Pure Tech 100 Manual	1SD3SYKJLKT0A040	128	£210	£20,795.83	£4,159.17	£24,955.00	£25,920.00	£25,655.00	30	15E	£128	£257
Pure Tech 130 Automatic	1SD3SYKM61T0A040	135	£255	£22,929.17	£4,585.83	£27,515.00	£28,525.00	£28,215.00	32	20E	£150	£301
E-TENSE	1SD3SYKZIFT0A040	0	£0	£30,370.83	£8,074.17	£36,445.00	£37,200.00	£37,145.00	2	29A	£12	£25
PERFORMANCE LINE +												
Pure Tech 130 Automatic	1SD3SYRM61T0A040	137	£255	£24,595.83	£4,919.17	£29,515.00	£30,525.00	£30,215.00	32	21E	£161	£322
E-TENSE	1SD3SYRZIFT0A040	0	£0	£32,037.50	£8,407.50	£38,445.00	£39,200.00	£39,145.00	2	30A	£13	£26
RIVOLI		_	_	_	_	_	_	-				
Pure Tech 130 Automatic	1SD3SYTM61T0A040	137	£255	£25,012.50	£5,002.50	£30,015.00	£31,025.00	£30,715.00	32	21E	£164	£328
E-TENSE	1SD3SYTZIFT0A040	0	£0	£32,454.17	£6,490.83	£38,945.00	£39,700.00	£39,645.00	2	30A	£13	£26
OPERA												
Pure Tech 130 Automatic	1SD3SYVM61T0A040	137	£255	£27,512.50	£5,502.50	£33,015.00	£34,025.00	£33,715.00	32	21E	£180	£360
E-TENSE	1SD3SYVZIFT0A040	0	£0	£34,954.17	£6,990.83	£41,945.00	£42,700.00	£42,645.00	2	31A	£14	£28

*From January 2019 all models are Type Approved according to Worldwide Harmonised Light-Duty Vehicles Test Procedure (WLTP). WLTP is the new official test regime and replaces the New European Driving Cycle (NEDC). The CO₂ data has been converted from WLTP back to NEDC-equivalent values in accordance with current vehicle tax and Company Car Tax (CCT) legislation. Two values for CO₂ are shown per version, these are the 'Vehicle High'(1) value and the 'Vehicle Low'(2) value. For transparency and clarity, the 'Vehicle High' value has been used to calculate the first year taxation in the prices shown above. The actual CO₂ value of a version may vary according to optional equipment fitted but, other than in exceptional circumstances, will be between 'Vehicle High' and 'Vehicle Low'.

For full information, including WLTP fuel consumption data, please see technical specification pages, or refer to your nearest DS retailer.

(1) Vehicle High = High specifications vehicle fitted with maximum available options.

(2) Vehicle Low = Standard specifications vehicle fitted with minimal options.

Please note: an additional annual tax rate applies in years 2 to 6 for vehicles with a list price (which includes basic price, VAT, delivery cost and additional options) in excess of £40,000.

















ROOF COLOURS









ARTENSE GREY (M)

PLATINUM GREY (M)

PERLA NERA BLACK (M)

PERLA NERA BLACK











RIVA RED (M)

LACQUERED GREY (M)

PEARL CRYSTAL (M)

BIANCA WHITE (F)

CARAT GREY

COLOURS	ROOF COLOUR	BODY CODE	ROOF CODE	PERFORMANCE LINE	PERFORMANCE LINE +	RIVOLI	OPERA
FLAT							
Bianca White	Bianca White Perla Nera Black	POWP	ZK01 ZK12	€ £200	• £200	• £200	• £200
METALLIC							
Perla Nera Black	Perla Nera Black	MOOV	DEFAULT	£575	£575	£575	£575
Peria Nera Black	Carat Grey	M09V	ZK15	£775	£775	£775	£775
Artense Grey	Perla Nera Black	M0F4	DEFAULT	£775	£775	£775	£775
Lacquered Grey	Perla Nera Black	MOSC	DEFAULT	£775	£775	£775	£775
Platinum Grey	Platinum Grey	MOVL	DEFAULT	£575	£575	£575	£575
Platifialli Grey	Perla Nera Black	MUVL	ZK12	£775	£775	£775	£775
Pearl Crystal	Perla Nera Black	МОРН	DEFAULT	£775	£775	£775	£775
Peuri Grystui	Carat Grey	MUPH	ZK14	£775	£775	£775	£775
Diva Red	Perla Nera Black	M6TU	DEFAULT	£975	£975	£975	£975
Diva keu	Carat Grey	IVIOIO	ZK14	£975	£975	£975	£975







INTERIORS

• Standard equipment



PERFORMANCE LINE BLACK ALCANTARA® INTERIOR
STANDARD ON PERFORMANCE LINE & PERFORMANCE LINE+

PERFORMANCE LINE BASALT BLACK LEATHER INTERIOR
OPTIONAL ON PERFORMANCE LINE & PERFORMANCE LINE+



BASALT BLACK MISTRAL LEATHER INTERIOR STANDARD ON RIVOLI



BASALT BLACK OPERA INTERIOR STANDARD ON OPERA



PEBBLE GREY CLOTH INTERIOR OPTIONAL ON RIVOLI

COLOURS	CODE	PERFORMANCE LINE	PERFORMANCE LINE +	RIVOLI	OPERA
Performance Line Black Alcantara® Interior High density seats in Black Alcantara® with black woven cloth and black Alcantara® décor	89FC	•	•		
Performance Line Basalt Black Leather Interior High density seats in Basalt Black Claudia leather with black woven cloth and black Alcantara® décor	25FC	£700	£700		
Basalt Black Mistral Leather Interior High density seats in Basalt Black Mistral leather	3UFC			•	
Basalt Black OPERA Interior High density seats in Art Basalt Black Nappa Watchstrap leather with Art Basalt Black Nappa leather decor	4HFC				•
Pebble Grey Cloth Interior Pebble Grey Luxembourg cloth seats with Nappa leather	90FC			£200	









WHEELS

• Standard equipment











ALLOY WHEELS	ORDER CODE	PERFORM	ANCE LINE	PERFORMANCE LINE +		RIVOLI	OPERA
17 INCH		Pure Tech	E-Tense	Pure Tech	E-Tense		
17 inch 'OSLO' alloy wheels	ZHYN	•					
17 inch 'DUBLIN' diamond-cut alloy wheels	ZHY0	£350	•				
18 INCH							
18 inch 'NICE' diamond-cut alloy wheels	ZHKX			•	£350	•	•
18 inch 'TOULOUSE' diamond-cut alloy wheels	ZHM6		£500		•		
18 inch 'BOSTON' diamond-cut alloy wheels	ZHYQ			£350	£350		









Option availability varies according to version/engine/trim level. Some options are only available as part of a pack. Please refer to the options section for further information.

	CODE	PERFORM	ANCE LINE	PERFORM!	ANCE LINE +	RIV	OLI	ОРЕ	ERA
		PureTech	E-TENSE	PureTech	E-TENSE	PureTech	E-TENSE	PureTech	E-TENSE
UPHOLSTERY									
Performance Line Black Alcantara® Interior High density seats in Black Alcantara® with black woven cloth and black Alcantara® décor	89FC	•	•	•	•				
Performance Line Basalt Black leather interior High density seats in Basalt Black Claudia leather with black woven cloth and black Alcantara® décor	25FC	0	0	0	0				
Basalt Black Mistral Leather Interior High density seats in Basalt Black Mistral leather	3UFC					•	•		
Basalt Black OPERA Interior High density seats in Art Basalt Black Nappa Watchstrap leather with Art Basalt Black Nappa leather decor	4HFC							•	•
WHEELS									
17 inch 'OSLO' diamond-cut alloy wheels	ZHYN	•							
17 inch 'DUBLIN' diamond-cut alloy wheels	ZHY0	0	•						
18 inch 'NICE' diamond-cut alloy wheels	ZHKX			•	0	•	•	•	•
18 inch 'TOULOUSE' diamond-cut alloy wheels	ZHM6		0		•				
18 inch 'BOSTON' diamond-cut alloy wheels	ZHYQ			0	0				
Black centre caps with DS logo						•	•	•	•
Carmine centre caps with DS logo		•	•	•	•				
Tyre repair kit		•	•	•	•	•	•	•	•
Locking wheel nuts	QF01	•	•	•	•	•	•	•	•
Tyre Pressure Monitoring System		•	•	•	•	•	•	•	•
EXTERIOR STYLE									
Flush fitting door handles with chrome		•	•	•	•	•	•	•	•
Single tailpipe (PureTech 100 versions)		*							
Twin chrome tailpipes (PureTech 130 versions only)		*		*		*		*	
Chrome DS badges	MTB0					•	•	•	•
Black DS badges	MTB0	•	•	•	•				
Gloss black exterior door mirrors		•	•	•	•	•	•	•	•
Matt black front grille	PDGZ								
Chrome diamond design front grille						•	•	•	•











Option availability varies according to version/engine/trim level. Some options are only available as part of a pack. Please refer to the options section for further information.

	CODE	PERFORM	ANCE LINE	PERFORMA	NCE LINE +	RIV	OLI	OPERA	
		PureTech	E-TENSE	PureTech	E-TENSE	PureTech	E-TENSE	PureTech	E-TENSE
EXTERIOR STYLE (CONTINUED)									
Gloss black front grille		•	•	•	•				
Chrome DS Wings						•	•	•	•
Black DS Wings		•	•	•	•				
Gloss black rear tailgate trim and rear light surround		•	•	•	•	•	•	•	•
E-TENSE badging (Chrome on Bastille, Rivoli & Opera. Black on Performance Line & Performance Line+)			•		•		•		
INTERIOR STYLE									
Black leather steering wheel	VH54					•	•	•	•
Black perforated leather steering wheel with contrast stitching	VH55	•	•	•	•				
Aluminium sport pedals	YE02	0	0	•	•	0	0	•	•
Dynamic sports pack (Offers a more intense driving experience in Sport mode, with firmer steering, augmented sound and a sport overlay for the instrument cluster. Available on Automatic versions only)	0М02	•		•					
Front and rear carpet mats	UL03			•	•	•	•	•	•
Front central armrest	JB04			•	•	•	•	•	•
IN-CAR ENTERTAINMENT									
7 inch digital instrument cluster				•		•	•	•	•
10.3 inch HD touchscreen	WL08	•	•	•	•	•	•	•	•
DS IRIS SYSTEM, 3D Connected Navigation, Natural Voice Recognition	WLOD	0	0	•	•	•	•	•	•
Head-up Display	YB01	0	0	0	0	0	0	•	•
Wireless Mirror Screen with Apple CarPlay® and Android Auto		•	•	•	•	•	•	•	•
8 speakers		•	•	•	•	•	•	•	•
Bluetooth® handsfree and media streaming		•	•	•	•	•	•	•	•
DAB digital radio		•	•	•	•	•	•	•	•
One front USB connection points (1 x USB-C port - charging & connection to touchscreen)		•	•	•					
Two front USB connection points (1 x USB-C port - charging & connection to touchscreen. 1 x USB-A port - charging only)					•	•	•	•	•
Multi-function on-board trip computer		•	•	•	•	•	•	•	•
Wireless charging for Smartphone	E301	0	0	0	0	0	0	•	•














Option availability varies according to version/engine/trim level. Some options are only available as part of a pack. Please refer to the options section for further information.

	CODE	PERFORM	ANCE LINE	PERFORMA	NCE LINE +	RIV	OLI	ОРЕ	ERA
		PureTech	E-TENSE	PureTech	E-TENSE	PureTech	E-TENSE	PureTech	E-TENSE
COMFORT & CONVENIENCE									
Keyless start	YD02	•	•	•	•	•	•	•	•
DS PROXIMITY KEYLESS ENTRY & START	YD07	0	0	•	•	•	•	•	•
Automatic front windscreen wipers		•	•	•	•	•	•	•	•
Automatic rear windscreen wiper in reverse		•	•	•	•	•	•	•	•
Electric parking brake		•	•	•	•	•	•	•	•
12V socket		•	•	•	•	•	•	•	•
Electrically adjustable exterior door mirrors	HU03	•	•	•	•	•	•	•	•
Electrically folding door mirrors with LED spotlight	HU13	•	•	•	•	•	•	•	•
Tinted exterior door mirrors		•	•	•	•	•	•	•	•
Blind spot detection								•	•
Frameless electrochrome interior rear view mirror	RL06			•	•	•	•	•	•
Front and rear electric windows		•	•	•	•	•	•	•	•
Front and rear grab handles		•	•	•	•	•	•	•	•
Heated exterior door mirrors		•	•	•	•	•	•	•	•
Automatic air conditioning	RE07	•	•	•	•	•	•	•	•
Odour filter		•	•	•	•	•	•	•	•
Programmable heater with temperature regulator (E-TENSE only)			•		•		•		•
Heat Pump (E-TENSE only)			•		•		•		•
Remote control central locking with deadlocks		•	•	•	•	•	•	•	•
Sunvisors with LED courtesy mirror		•	•	•	•	•	•	•	•
SEATING									
40/60 backrest split on rear seats (Includes easy folding button)		•	•	•	•	•	•	•	•
Height adjustable front and rear headrests		•	•	•	•	•	•	•	•
Height adjustable front seats		•	•	•	•	•	•	•	•
Premium seats with comfort foam and pads & map pocket (Available with optional DS Inspiration BASTILLE)		•	•	•	•	•	•	•	•
Two rear ISOFIX mounting points		•	•	•	•	•	•	•	•











Option availability varies according to version/engine/trim level. Some options are only available as part of a pack. Please refer to the options section for further information.

	CODE	PERFORMANCE LINE		PERFORM <i>i</i>	ANCE LINE +	RIV	OLI	ОРІ	ERA
		PureTech	E-TENSE	PureTech	E-TENSE	PureTech	E-TENSE	PureTech	E-TENSE
SEATING (CONTINUED)									
Electric front seats								•	•
Heated front seats								•	•
Massaging front seats								•	•
LIGHTING & VISIBILITY									
LED headlights	LA10	•	•	•	•	•	•	•	•
LED Daytime Running Lights		•	•	•	•	•	•	•	•
DS LED rear lights	QL02			•	•	•	•	•	•
Automatic lights	YQ01	•	•	•	•	•	•	•	•
High Beam Assist	YQ02							•	•
Front and rear LED interior reading lights	IM10	•	•	•	•	•	•	•	•
Boot lighting		•	•	•	•	•	•	•	•
Tinted rear windows with heated rear windscreen	VD02	•	•						
Dark tinted acoustic rear windows with heated rear windscreen	VD09			•	•	•	•	•	•
Acoustic and tinted front windscreen	S010	•	•	•	•	•	•	•	•
SAFETY & SECURITY									
Rear parking sensors	WY72	•	•	•	•	•	•	•	•
Front parking sensors	ZVJ5	0	0	0	0	0	0	•	•
Reversing camera - 180° Vision	ZVJ5	0	0	0	0	0	0	•	•
SAFETY PACK - Emergency Braking System (up to 52mph), Lane Keeping Assist, Lane Departure Warning, Speed Limit Recognition and Recommendation, Intelligent Speed Adaptation	ZVJ4	•	•	•	•	•	•	•	•
ADVANCED SAFETY PACK - DS DRIVE ASSIST, Advanced Emergency Braking System*, Extended traffic sign recognition, Blind Spot Detection (*Pedestrian and cyclist recognition (up to 70 mph))	ZVJ6	0	0	0	0	0	0	•	•
Cruise control with speed limiter		•	•	•	•	•	•	•	•
ESP (Electronic Stability Program)	UF01	•	•	•	•	•	•	•	•
Advanced traction control (Offers additional drive modes for optimised performance on rough terrain: Mud, Sand, Snow Does not include mud/snow tyres. Speak to your DS Retailer for information on purchasing all-terrain tyres)	UF02			•		•		•	
Hill Assist		•	•	•	•	•	•	•	•














Option availability varies according to version/engine/trim level. Some options are only available as part of a pack. Please refer to the options section for further information.

	CODE	PERFORM	ANCE LINE	PERFORMA	NCE LINE +	RIV	OLI	ОРЕ	RA
		PureTech	E-TENSE	PureTech	E-TENSE	PureTech	E-TENSE	PureTech	E-TENSE
SAFETY & SECURITY (CONTINUED)									
DS Connect Box – emergency & assistance system	YR22	•	•	•	•	•	•	•	•
Airbags: front/rear lateral and curtain airbags	NF16	•	•	•	•	•	•	•	•
Alarm - perimetric and volumetric, with anti-lift detection	AB13	•	•	•	•	•	•	•	•
Front seatbelts with pretensioners and front/rear load limiter		•	•	•	•	•	•	•	•
Unfastened seatbelt warning		•	•	•	•	•	•	•	•
CONNECTED SERVICES									
TomTom SpeedCam / Danger Zones - 3 years subscription. Activation through the DS Connected Services Store required (*Available with DS Connect NavFixed Speed Cameras, Average Speed Cameras, Traffic Light Cameras, Traffic Light Speed Cameras, Mobile Speed Cameras (requires other TomTom user interaction), Accident Blackspots, Danger Zones Visit: services-store.dsautomobiles.co.uk)					•	•	•	•	•
E-TENSE									
ON-BOARD CABLES									
11kW On-Board Charger Accelerated charging. Compatible with 3-phase charging (Home Charging Unit not included. Speak to your DS Retailer for more information about charging solutions)	LZ04		•		•		•		•
RAPID Charging Capability up to 100kW	QU01		•		•		•		•
CHARGING CABLES									
Accelerated Charging Cable Type 2 / Mode 3 (Home Charging Unit not included. Speak to your DS Retailer for more information about charging solutions)			•		•		•		•











OPTIONS

Please note: the price of packs may vary depending on trim level, as some equipment may become standard on higher trim levels.

	CODE	PERFORM	ANCE LINE	PERFORM <i>A</i>	NCE LINE +	RIV	OLI	ОРІ	ERA
		PureTech	E-TENSE	PureTech	E-TENSE	PureTech	E-TENSE	PureTech	E-TENSE
INTERIOR STYLE									
Aluminium sports pedals	YE02	£200	£200						
IN-CAR ENTERTAINMENT									
DS IRIS SYSTEM 3D Connected Navigation Natural Voice Recognition Head-up Display	YB01	£850	£850						
Head-up Display	YB01			£300	£300	£300	£300		
Wireless Charging for Smartphone	E301	£200	£200	£200	£200	£200	£200		
FOCAL Electra® HiFi system	6F04			£900		£900		£900	
COMFORT & CONVENIENCE									
COMFORT PACK DS PROXIMITY KEYLESS ENTRY & START Front Central Armrest Frameless electrochrome interior rear view mirror	J649	£600	£600						
LIGHTING & VISIBILITY									
DS MATRIX LED VISION	YQ03			£1,000	£1,000	£1,000	£1,000	£1,000	£1,000
SAFETY & SECURITY									
CITY PACK Reversing camera Front parking sensors Blind Spot Detection	ZVJ5	£400	£400	£400	£400	£400	£400		
ADVANCED SAFETY PACK (Automatic versions only) DS DRIVE ASSIST (Semi-autonomous driving system) Blind Spot Detection Reversing Camera - 360 Vision Front Parking Sensors Advanced Emergency Braking System Extended Traffic Sign Recognition High Beam Assist	ZVJ6	£1,450	£1,450	£1,450	£1,450	£1,450	£1,450		
ADVANCED TRACTION CONTROL Offers additional drive modes for optimised performance on rough terrain: Mud, Sand, Snow. Also includes 17 inch 'Dublin' alloy wheels with 3PMSF certified winter tyres)	UF02	£300							











E-TENSE

ALL ELECTRIC RANGE



* The electric range you achieve in real life conditions will depend upon a number of factors including the starting charge of the battery, accessories fitted (post-registration), variations in weather, driving styles and vehicle load. Only compare fuel consumption and CO2 figures with other cars tested to the same technical standard.

REGENERATIVE BRAKING



for Braking Mode can be selected on the gear selector, meaning your vehicle will use a higher level of regenerative braking and slow-up faster when your foot is off the accelerator. Regenerative braking slows the vehicle while harnessing the kinetic energy back into the battery, thus helping to maximise range. Around town, the range can be increased up to 20% with regenerative braking.





WHAT AFFECTS THE RANGE?

Driving style, driving speed, use of heating & air conditioning, acceleration or load are several factors that will affect the range of your car. Limiting the impact of the above factors will maximise range.

The predicted range gauge on our vehicles utilises recent driving history, as well as remaining battery charge and current driving conditions to estimate the range available.
















CHARGING

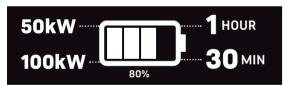


Install a home charging unit to access Accelerated charging at home.






50kW RAPID chargers are most commonly found at motorway service stations. 100kW RAPID chargers are beginning to be installed across the country.



pod POINT


Our approved charging partner Pod Point can assist with the installation of a home charging unit. They are fully approved under the government's Homecharge scheme, so if you have off-street parking, you could be eligible for a grant towards the cost of your charger. Speak to your DS Retailer about installing a home charging unit.





FIND A DEALER

6



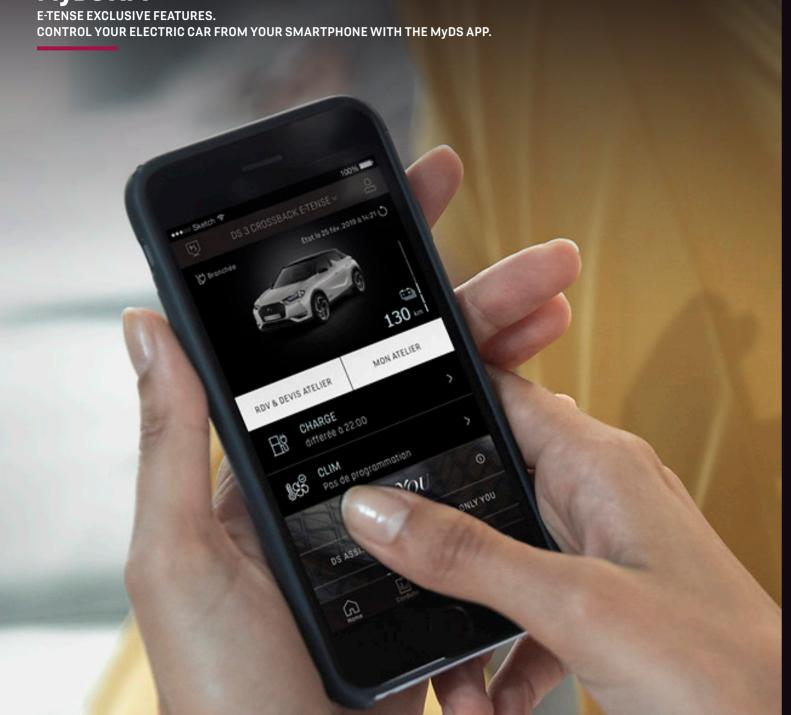








MyDS APP



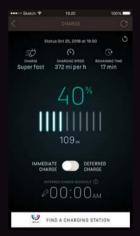
RANGE INFORMATION

With the MyDS smartphone app, you can see your car's current state of charge and approximate remaining range. When your car is plugged in, the speed and expected remaining charging time are also shown.



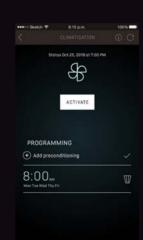
REMOTE CHARGING

With control of remote charging you can use the MyDS app to commence charging or initiate a programmed charge. A programmed charge enables you to use the most beneficial energy rates to replenish your battery.



REMOTE AIR CONDITIONING

This feature allows you to programme the heating or air conditioning of your car while it's still charging. Your car will be set to your preferred temperature when you get in, without diminishing the range available.















MAKE THE CHOICE OF DS EXCELLENCE

Inspired by you and created for you, Only You is an exclusive programme offering services tailored to your personal needs. Enjoy a tailor-made programme for a unique DS experience.







Your Only You services are directly accessible via MyDS App, or by using the dedicated telephone number*.



MyDS

0800 877 8455

Available Monday to Saturday 8am to 6pm. A DS representative will answer your questions and deal with your requests.

*Calls are free from a landline. For mobiles please refer to your service provider for charges.

TEL 0800 877 8455 MyDS APP















TECHNICAL SPECIFICATION

*Official Government test fuel consumption figures
**Please note: the maximum plated weights must not be exceeded

	PETROL VERSIONS					
-	PureTech 1			0 Automatic		
ENGINE						
Capacity (cc)	11:	99	119	99		
Cylinders	(3	3	3		
Maximum power CEE (hp/kW/rpm)	101/74/5500		131/96/5500			
Maximum torque CEE (Nm/rpm)	205/	1750	230/1750			
Bore & Stroke (mm)	75x	90.5	75x9	90.5		
Fuel system	Tu	rbo	Tu	rbo		
Euro status	(3	6	6		
TRANSMISSION						
Number of Gears	(3	8	3		
Manual Gearbox						
Automatic Gearbox			•	•		
(ALL FIGURES DRIVER ALONE) PERFORMANCE						
Max speed (mph)	1	2	12	24		
0-62mph (secs)	10	.9	9	.2		
Standing 1000m (secs)	32	2.9	30	0.6		
FUEL CONSUMPTION (WLTP)*	Vehicle Low	Vehicle High	Vehicle Low	Vehicle High		
Combined (L/100km)	5.7	6.2	6.1	6.6		
Combined (mpg)	49.6	45.6	46.3	42.8		
REGULATED EMISSIONS (WLTP)	Vehicle Low	Vehicle High	Vehicle Low	Vehicle High		
CO ₂ EMISSIONS (g/km)	128	141	135	148		
WEIGHTS (kg)**						
Mass in running order	12	45	12	80		
Kerb Weight (exc. Driver)	11'	70	12	05		
Mass in service	12		13			
Payload	48		49			
Maximum laden weight (Gross vehicle weight)	16		17			
Gross train weight	28		29			
Max plated front axle	93		93			
Max plated rear axle	92	20	92	20		
TOWING (kg) Max towing weight braked/unbraked	1000	/000	1000	/0 / 0		
Maximum tow hitch download	1200 4		1200	8		
BRAKES	4	Front: ventilated		0		
SUSPENSION	Front: MacPher	son type front suspen		rear suspension		
STEERING	Tronc. Macriler	Variable power o		rour adaptification		
Turning circle between kerbs (m)	10		10).7		
FUEL TANK CAPACITY LITRES (gallons)		44 (*				
BOOT VOLUMES						
Seats folded down - up to roof (L)	10	50	10	50		
Seat up - below parcel shelf (L)	35		350			


The performances are defined in standard condition (25°c, 1000mb)
 The performances measurements are realised on flat, straight road.

Figures quoted reflect a range of configurations (including non-UK market vehicles) and are subject to changes resulting from ongoing product development, range evolutions, testing and

DIMENSIONS









EXTERIOR DIMENSIONS (mm)		
Length	4118	4118
Width mirrors unfolded/folded	1988/1802	1988/1802
Height (unladen)	1534	1534
Wheelbase	2558	2558
Ground clearance	170	170
Wheel diameter (max)	690	690





FIND A DEALER









The performances may vary according to the trim level and/or equipment.
 For automatic transmissions, elasticity measurements are realised in DRIVE position.

TECHNICAL SPECIFICATION

*Please note: the maximum plated weights must not be exceeded

	ELECTRIC VERSION			
	E-TENSE			
ELECTRIC MOTOR AND BATTERY				
Motor	Full Electric			
Battery	54 kWh Lithium	54 kWh Lithium-Ion Battery		
Usable Battery Capacity	50.8 kWh			
Number of cells	216			
Transmission	Single Speed Automatic			
Max power	115kW (155hp)			
Torque (Nm)	260			
0-62mph (seconds)	9			
0-1000m (seconds)	31.5			
Top Speed (mph)	93			
	Vehicle Low	Vehicle High		
Potential Range (WLTP - miles)	270	232		
Electric Energy Consumption (Wh/km)	141.7	164.3		
Driving modes available	Eco/Normal/Sport			
CO ₂ Emissions (g/km)	0			
Charging Time 0 to 100% (11kW three-phase Accelerated charging via Home Charging Unit)	5 hours			
Charging Time 0 to 100% (7.4kW Accelerated charging via Home Charging Unit)	7 hours 30 mins			
Charging Time 0 to 80% (100kW RAPID Charging)	30 minutes			
Operating Voltage (V)	400			
WEIGHTS (kg)*				
Kerb Weight (exc. Driver)	1550			
Payload	458			
Maximum laden weight (Gross vehicle weight)	2008			
TOWING (kg)				
Max towing weight braked/unbraked	0			
Maximum tow hitch download	0			
BRAKES				

	ELECTRIC VERSION			
	E-TENSE			
Front	Ventilated discs			
Rear	Discs			
STEERING AND SUSPENSION				
Steering	Variable power assisted steering			
Front	MacPherson axle with triangulated lower arms, coil springs telescopic hydraulic shock absorbers and anti-roll bar			
Rear	Trailing arm, with deformable cross member, coil springs, telescopic hydraulic shock absorbers and ant-roll bar.			
Turning circle between kerbs (m)	10.7			
EXTERIOR DIMENSIONS (MM)				
Length	4118			
Width mirrors unfolded/folded	1988/1802			
Height (unladen)	1534			
Wheelbase	2558			
Ground clearance	170			
Wheel diameter (max)	690			
CAPACITY AND BOOT VOLUMES				
Number of seats	5			
Seats folded down - up to roof (L)	1050			
Seat up - below parcel shelf (L)	350			














DS CARE FOR CAR AND DRIVER

COMPREHENSIVE WARRANTY

Every new DS car offers the benefit of a three year¹ warranty package, plus a 12 year anti-perforation² warranty and a three year paint warranty. The E-Tense versions come with 8 years' or 100,000 miles battery warranty, whichever comes first, if the charging capacity of the batteries fall below 70%.

- 1 Two years' unlimited mileage manufacturer's warranty. No-fee customer option of one year's Retailer provided warranty, only on cars sourced from DS AUTOMOBILES. Note: Retailer provided warranty is limited to 60,000 miles for cars and 100,000 miles for light commercial vehicles (excluding motorhomes and other converted vehicles).
- 2 Against all internal to external perforation to bodywork or underbody on condition the car undergoes an inspection by a DS franchised Retailer every two years from its fourth anniversary.

DS ASSISTANCE

In response to a free telephone call in the UK, DS Assistance brings rapid expert roadside assistance to you in an emergency. It comes free of charge for three years, from date of vehicle registration, and operates 24 hours a day in all parts of the UK and Europe. Services include nationwide recovery for both car and passengers, a home call service, replacement vehicle, hotel accommodation and vehicle storage if required. You can also purchase additional DS Assistance via your local DS dealer at any time. DS Assistance applies to incidents covered by the new vehicle warranty, and non-vehicle faults, such as running out fuel or mis-fuelling, instances where keys have been locked inside the vehicle or lost/stolen, road traffic accidents and punctures / wheel changes.

The On the Road MRRP featured includes the following:

TAX BAND	C02 (G/KM)	FIRST YEAR		ANNUAL TAX*		FIRST REG FEE	DELIVERY CHARGE*	VAT @ 20% ON DELIVERY	TOTAL OTR COSTS	TOTAL OTR COSTS	TOTAL OTR COSTS ELECTRIC	
		PETROL	DIESEL	ELECTRIC	PETROL / DIESEL	ELECTRIC	FEE		ONDELIVERI	PETROL	DIESEL	ELECTRIC
А	0	£0.00	£0.00	£0.00	£0.00	£0.00	£55.00	£583.33	£116.67	£755.00	£755.00	£755.00
В	1 to 50	£10.00	£10.00	£0.00	£180.00	£170.00	£55.00	£583.33	£116.67	£765.00	£765.00	£755.00
С	51 to 75	£30.00	£30.00	£0.00	£180.00	£170.00	£55.00	£583.33	£116.67	£785.00	£785.00	£755.00
D	76 to 90	£130.00	£130.00	£0.00	£180.00	£170.00	£55.00	£583.33	£116.67	£885.00	£885.00	£755.00
Е	91 to 100	£165.00	£165.00	£0.00	£180.00	£170.00	£55.00	£583.33	£116.67	£920.00	£920.00	£755.00
F	101 to 110	£185.00	£185.00	£0.00	£180.00	£170.00	£55.00	£583.33	£116.67	£940.00	£940.00	£755.00
G	111 to 130	£210.00	£210.00	£0.00	£180.00	£170.00	£55.00	£583.33	£116.67	£965.00	£965.00	£755.00
Н	131 to 150	£255.00	£255.00	£0.00	£180.00	£170.00	£55.00	£583.33	£116.67	£1,010.00	£1,010.00	£755.00
I	151 to 170	£645.00	£645.00	£0.00	£180.00	£170.00	£55.00	£583.33	£116.67	£1,400.00	£1,400.00	£755.00
J	171 to 190	£1,040.00	£1,040.00	£0.00	£180.00	£170.00	£55.00	£583.33	£116.67	£1,795.00	£1,795.00	£755.00
K	191 to 225	£1,565.00	£1,565.00	£0.00	£180.00	£170.00	£55.00	£583.33	£116.67	£2,320.00	£2,320.00	£755.00
L	226 to 255	£2,220.00	£2,220.00	£0.00	£180.00	£170.00	£55.00	£583.33	£116.67	£2,975.00	£2,975.00	£755.00
М	Over 255	£2,605.00	£2,605.00	£0.00	£180.00	£170.00	£55.00	£583.33	£116.67	£3,360.00	£3,360.00	£755.00

TERMS AND CONDITIONS

Every endeavour has been made to ensure that the information, details and descriptions set out in this literature are correct, at the time of going to print. We reserve the right to modify our vehicles price, specification (including colour), equipment, accessories and characteristics or to discontinue any model, without notice, at any time. To avoid any misunderstandings you are advised to check with your Dealer the specification (including colour), equipment accessories and equipment relating to any vehicle and the exact cost and availability prior to ordering.

APRIL 2023 DESIGNED AND PRODUCED BY WEAREACUITY.COM













^{*}The delivery charge includes all miscellaneous charges, including the supply and fitment of registration plates etc.